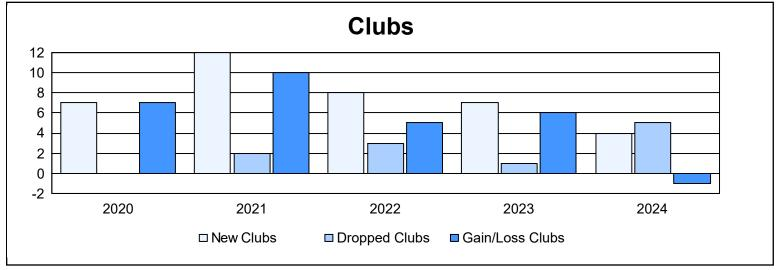
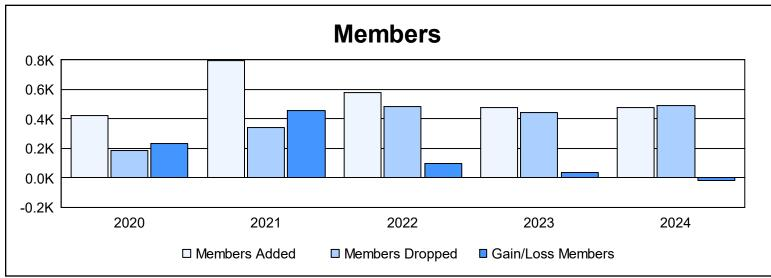
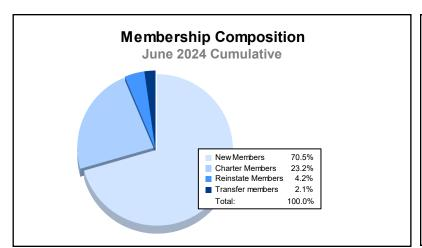
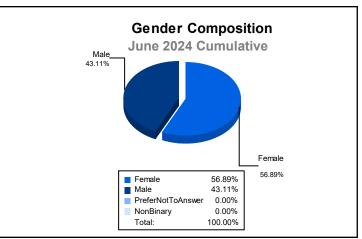
District D 6 As of June 2024 Cumulative

Year	New Clubs	Dropped Clubs	Gain/ Loss Clubs	New Members	Charter Members	Reinstate Members	Transfer Members	Total Member Added	Total Members Dropped	Gain/ Loss Members
2019-2020	7	0	7	207	211	3	0	421	187	234
2020-2021	12	2	10	455	320	17	5	797	342	455
2021-2022	8	3	5	328	228	12	11	579	484	95
2022-2023	7	1	6	271	192	13	2	478	441	37
2023-2024	4	5	-1	335	110	20	10	475	492	-17
Average	8	2	5	319	212	13	6	550	389	161









MBR0065 Page 2 of 2 9/11/2024 1:36:32PM